Activity I - What am I?

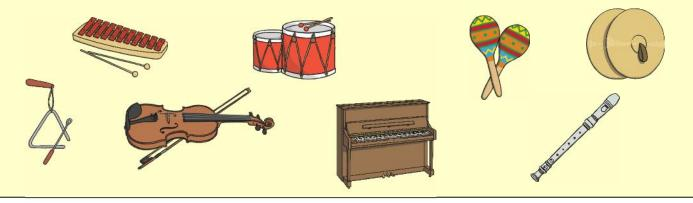
Instructions:

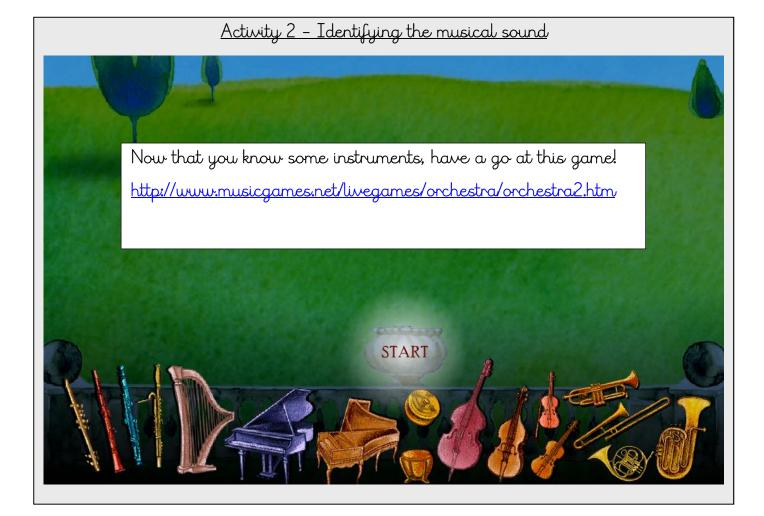
- I. Play with a family member.
- 2. Partner A will read the clues.
- 3. Partner B will guess what instrument it is.

You can swap and take it in turns!

<u>What am I?</u>	
Number	Number 2
) I am big) I am a pair
) I am round) I am shaken
) I am hit with a stick) I am colourful
Number 3	Number 4
) I am played on the shoulder) I am made of metal
) I am an instrument with strings) I am small
) I am played with two hands) I am hit with a metal stick
Number 5	Number 6
) I am hit) I am blown
) I am made from metal) I am played with two hands
) I am flat) I am thin
Number 7	<u>Number 8</u>
) I am played sitting down) I am round
) I am played with two hands) I am hit together
) I am very big) I am very loud

Some extra clues - these are the instruments described above!





Activity 3 - Make a musical instrument


Can you make your own musical instrument? You might want to make a shaker, a drum, a guitar or something else of your own choice.

Here are some resources you may want to use. Remember you can think of your own ideas too.

-) kitchen roll
-) elastic bands of different thicknesses
-) plastic or paper cups
-) boxes of different size
-) lentils or other dried beans
-) tissue paper
-) scissors
-) glue
-) tape

Some examples of homemade instruments:







Activity 4 - Draw a picture of your creation

Car you explain to a family member how you made it? You might even want to write down the instructions for somebody else to make it!

Answers for activity I
Number I – drums
Number 2 - maracas
Number 3 - violin
Number 4 – triangle
Number 5 – glockenspiel
Number 6 – recorder
Number 7 - piano
Number 8 - cymbals